

# Federal Detainee Impact Report FY2013

Operations Analysis Team:
Yvette Huerta & Luis Gonzales



# Purpose

Does accepting Federal detainees result in a cost burden for the County of El Paso?



# **Findings**

By continuing to accept Federal detainees, the County is able to offset 13% of detention operations fixed costs for both facilities. The offset amounts to approximately \$7,532,648 per year.







- Aircraft financing (lease or loan payment)
- Insurance
- Taxes and FAA registration fees



#### Overview

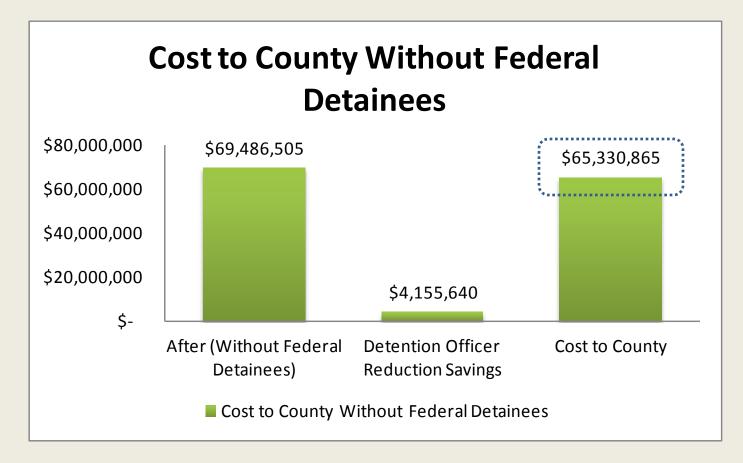
- Background
- Assumptions
- Methodology
- Conclusion



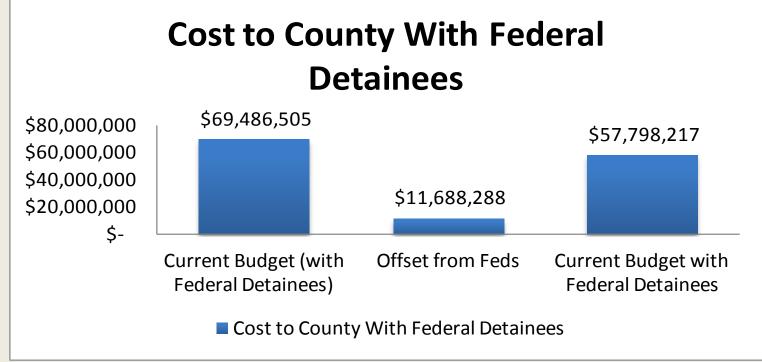
# Background

- •The County operates two detention facilities that house local and federal detainees.
- •The County has been receiving a \$70 fixed-rate per diem, per federal detainee since April 13, 2009.
- •Team obtained needed information from Auditor's Office, ITD, and Sheriff's Office. Figures are based on FY13 Final Jail Budget, *only*.



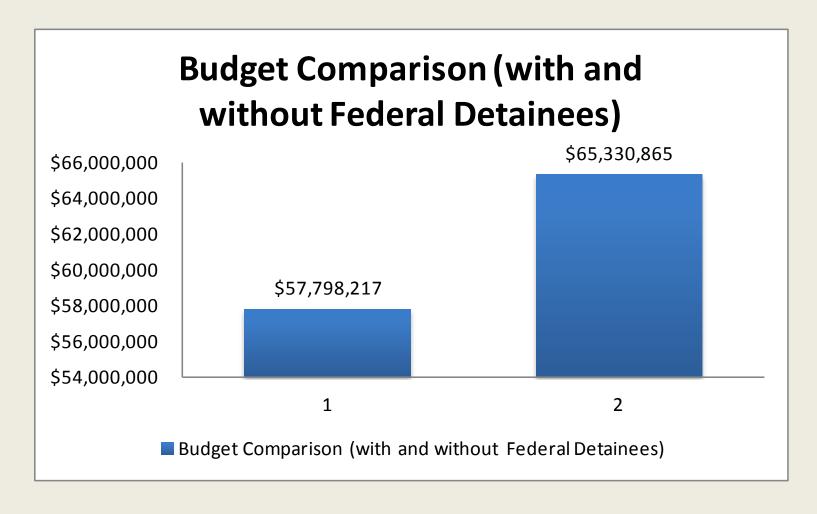








# **Budget Impact Comparison**





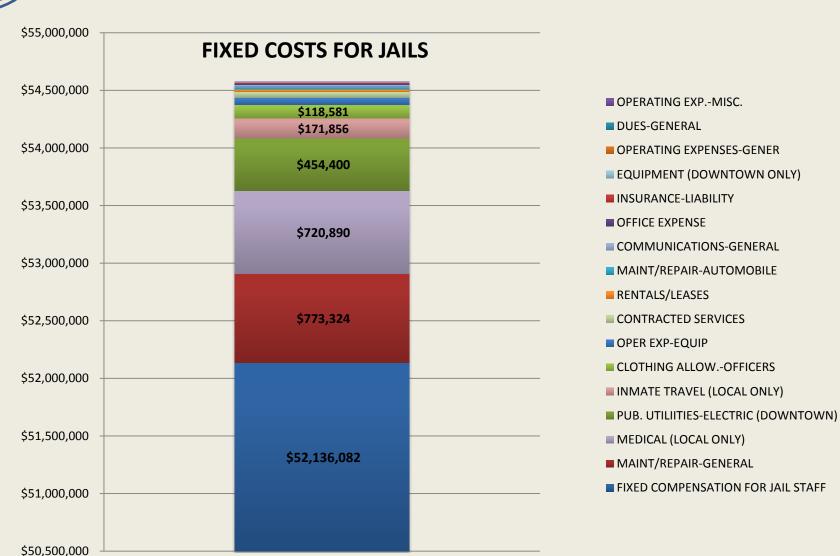
#### **Fixed Cost: FY13 Jails Budget**

Costs that remains constant over a given period regardless of changes to the number of detainees, federal or non-federal.





#### Fixed Costs



Integrity Innovative Collaborative Professional Responsive Respectful Ethical Transparent Customer first! Effective & efficient



# Step-fixed cost for 64 Detention officers to oversee all federal detainees (only):

For the purpose of this paper, the number of required detention officers needed to oversee all federal detainees was the only positions that were calculated as step-fixed cost. The reason is we are only examining the impact of the federal detainees and their relation to County detention operations and costs.





Variable Cost: are those directly related to work load and change immediately as workload decreases or increases. Examples of variable costs include food, utilities (water ,gas, electricity-annex only) over-time, supplies, and fuel to name a few.



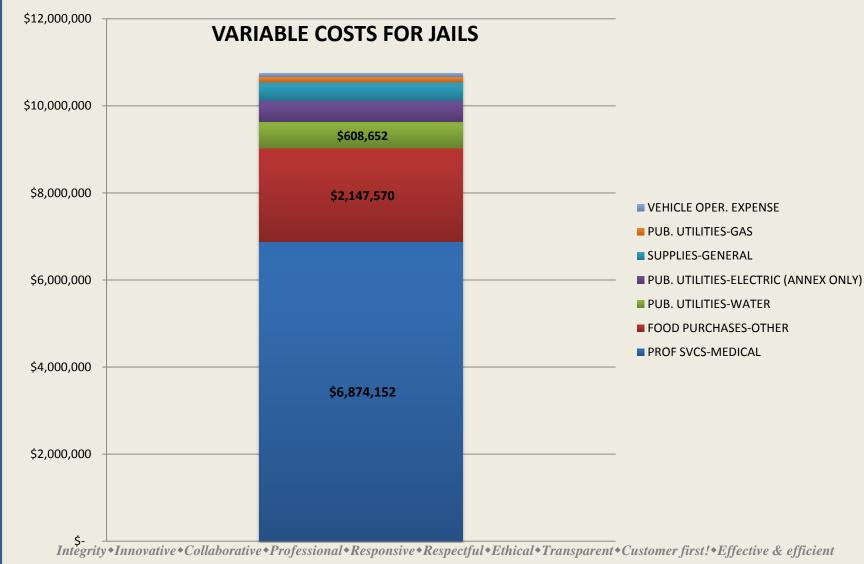
In this analysis, the weighted-average variable cost per detainee was calculated to be \$13.62 per day. What this means is that for each additional detainee a County detention facility houses, the detention operating cost will increase by \$13.62 per day. This is the cost that needs to be compared to the federal detainee per diem to determine if the policy is a cost burden to the County.



Average variable cost per detainee \$13.62 per day



### Variable Costs





# Assumptions

Fixed-Costs	Step-Fixed Costs	Variable Costs
Central Personnel Salaries	64 Detention Officers Salaries	Food
Fringe Benefits	Fringe Benefits	Utilities (water, gas, electricity-annex only)
Maintenance- General	In-facility Medical Services	Vehicle expense (fuel costs for transportation)
Medical (local only)		Supplies/General

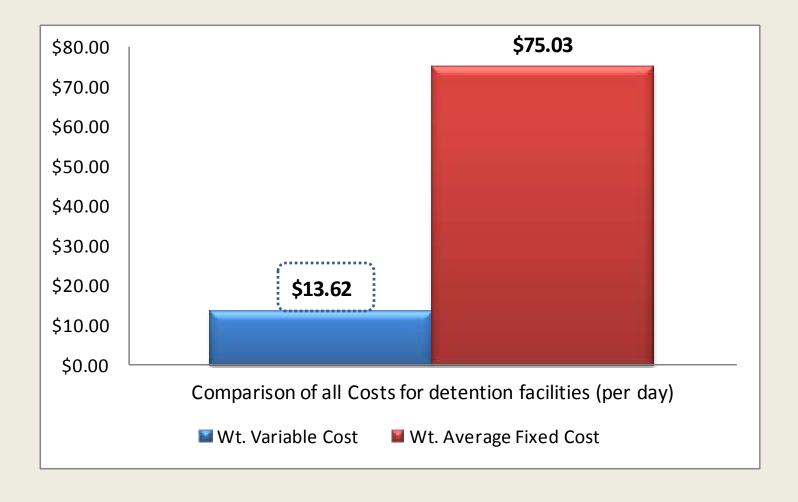


# Methodology

- •Extracted variable and step-fixed costs from FY13 budget to calculate per day, per prisoner amount for each detention facility (refer to Appendix E).
- •Calculated the weighted average variable cost for both facilities based on total average daily population of both facilities (40% downtown, 60% annex)
  - Variable costs=\$13.62
    - •Fixed cost=\$75.03
  - Detention Officer Step Fixed Cost=\$18.22



# Methodology





# **Expenditures County Cannot Reduce**





# **Expenditures County Can Reduce**





# Methodology

#### FEDERAL DETAINEE COST-BENEFIT ANALYSIS

```
$ 13.62 *Average variable cost per detainee/day at both facilities
$ 56.38 * Per-day federal detainee contribution offset
$ 32,023 * Daily offset from expected # of federal detainees at both facilities (568*$56.38)
$ 11,688,288 *Yearly Offset from expected # of federal detainees at both facilities (365*35,236)

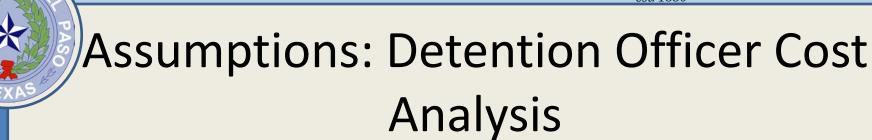
Less
$ 4,155,640 *Yearly Detention Officer compensation costs for 568 Federal detainees

$ 7,532,648 *Yearly offset from expected # of federal detainees at both facilities
```

#### CONTRIBUTION TO COUNTY DETENTION FACILITIES' FIXED COSTS

13%

\*THIS IS THE FIXED COSTS PERCENTAGE CONTRIBUTION FROM FEDERAL DETAINEES FOR BOTH FACILITIES



•Salaries & Wages: The number of detention officers needed to oversee 568 federal detainees is 64 (12 per shift plus 3 additional for transportation multiplied by 1.63 relief factor).

•Fringe benefits for detention officers are 29.8%.



# Methodology

Average Detention Officer Sala	ary
--------------------------------	-----

\$ 50,362.93

\*Based on on average of 525 detention officer salaries

Average Compensation (w/ 29.8% Fringe benefits)

\$ 65,371

\*Assuming that 29.8% of salary is for fringe benefits

# of Detention Officers for 568 Federal Prisoners per day

63.57

\*3 shifts \*12 Detention Officers for 568 Federal Prisoners per shift

Added 3 additional detention officers and X relief factor of 1.63

Total Detention Officer Compensation for 568 Federal Prisoners

\$ 4,155,640

\*63.57 Detention Officers multiplied by average compensation

Detention Officer Step Fixed cost per-day per-detainee

\$ 18.22



#### Conclusion

By continuing to accept Federal detainees, the County is able to offset 13% of detention operations fixed costs for both facilities. The offset amounts to approximately \$7,532,648 per year.



# Thank you.

## FY2013 FINAL JAIL BUDGET

INDEX	CLIDODI	SUBOBJ TITLE	CUIDD VD EVD
			CURR YR EXP
SHERIFFDETEN		SALARIES-FULL TIME REGUL SALARIES-LONGEVITY	\$ 20,377,422 \$ 1,399
SHERIFFDETEN		SALARIES-LONGEVITY SALARIES-OVERTIME	
			\$ 2,165,313
SHERIFFDETEN		VESTED BENEFITS	\$ 363,981 \$ 1,705,709
SHERIFFDETEN		SOCIAL SECURITY	
SHERIFFDETEN		RETIREMENT	\$ 3,303,262
SHERIFFDETEN		INSURANCE-LIFE	\$ 5,587
SHERIFFDETEN		INSURANCE-HEALTH/DENTAL	\$ 1,341,032
SHERIFFDETEN		INSURANCE-WORKERS COMPEN	\$ 493,186
SHERIFFDETEN		INSURANCE-UNEMPLOYMENT	\$ 71,840
SHERIFFDETEN		CLEAT BENEFITS ALLOWANCE	\$ 258,635
SHERIFFDETEN		OFFICE EXPENSE	\$ 6,236
SHERIFFDETEN		OPERATING EXPENSES-GENER	\$ 987
SHERIFFDETEN		OPER EXP-EQUIP	\$ 31,491
SHERIFFDETEN		INSURANCE-LIABILITY	\$ 1,529
SHERIFFDETEN		CLOTHING ALLOWOFFICERS	\$ 64,879
SHERIFFDETEN	6291	VEHICLE OPER. EXPENSE	\$ 11,919
SHERIFFDETEN		MAINT/REPAIR-GENERAL	\$ 530,193
SHERIFFDETEN	6305	MAINT/REPAIR-AUTOMOBILE	\$ 2,503
SHERIFFDETEN	6350	RENTALS/LEASES	\$ 17,511
SHERIFFDETEN	6401	SUPPLIES-GENERAL	\$ 221,890
SHERIFFDETEN	6452	PUB. UTILITIES-GAS	\$ 62,885
SHERIFFDETEN	6453	PUB. UTILITIES-ELECTRIC	\$ 454,400
SHERIFFDETEN	6454	PUB. UTILITIES-WATER	\$ 195,294
SHERIFFDETEN	6501	COMMUNICATIONS-GENERAL	\$ 13,305
SHERIFFDETEN	6656	PROF SVCS-MEDICAL	\$ 3,428,858
SHERIFFDETEN	6664	PROF SVCS-GENERAL	
SHERIFFDETEN	6761	CONTRACTED SERVICES	\$ 25,334
SHERIFFDETEN	6904	FOOD PURCHASES-OTHER	\$ 1,070,523
SHERIFFDETEN	6908	MEDICAL	\$ 197,000
SHERIFFDETEN	9300	EQUIPMENT	\$ 5,329
		Total Downtown Detention Facility Budget	\$ 36,429,432
SHERIFFJAILA	3001	SALARIES-FULL TIME REGUL	\$ 18,249,080
SHERIFFJAILA		SALARIES-OVERTIME	\$ 1,294,373
SHERIFFJAILA		VESTED BENEFITS	\$ 326,357
SHERIFFJAILA		SOCIAL SECURITY	\$ 1,470,792
SHERIFFJAILA		RETIREMENT	\$ 2,866,673
SHERIFFJAILA		INSURANCE-LIFE	\$ 5,152
SHERIFFJAILA		INSURANCE-HEALTH/DENTAL	\$ 1,260,255
SHERIFFJAILA		INSURANCE-WORKERS COMPEN	\$ 433,364
SHERIFFJAILA		INSURANCE-UNEMPLOYMENT	\$ 62,360
SHERIFFJAILA		CLEAT BENEFITS ALLOWANCE	\$ 235,950
SHERIFFJAILA		OFFICE EXPENSE	\$ 6,336
SHERIFFJAILA		DUES-GENERAL	\$ 335
SHERIFFJAILA		OPERATING EXPENSES-GENER	\$ 870
SHERIFFJAILA		OPERATING EXPENSES-GENER  OPER EXP-EQUIP	\$ 29,024
SHERIFFJAILA			· · · · · · · · · · · · · · · · · · ·
		INSURANCE-LIABILITY	
SHERIFFJAILA		CLOTHING ALLOWOFFICERS CLOTHING	\$ 53,702
			<u></u>
SHERIFFIALLA		OPERATING EXPMISC.	\$ 284 <b>\$ 78,129</b>
SHERIFFJAILA		VEHICLE OPER. EXPENSE	
SHERIFFIAILA		MAINT/REPAIR-GENERAL	\$ 243,131
SHERIFFJAILA		MAINT/REPAIR-AUTOMOBILE	\$ 19,998
SHERIFFJAILA		MAINT/REPAIR-MEDICAL	
SHERIFFJAILA		RENTALS/LEASES	\$ 6,209
SHERIFFJAILA		SUPPLIES-GENERAL	\$ 202,082
SHERIFFJAILA		PUB. UTILITIES-GAS	\$ 63,165
SHERIFFJAILA		PUB. UTILITIES-ELECTRIC	\$ 484,133
SHERIFFJAILA	6454	PUB. UTILITIES-WATER	\$ 413,358
	~ ** *	A Dura faggi ang dA Dagnangina A Dagna atful A Ethia al A Tuguan an	and Creators on Guestla Effective P officions



## **FY13 Fixed Cost Line Items**

FY13 FIXED COST BUDGET LINE ITEMS	COMMENTS
SALARIES-FULL TIME REGUL	
SALARIES-LONGEVITY (DOWNTOWN ONLY)	
SALARIES-OVERTIME	
VESTED BENEFITS	
SOCIAL SECURITY	
RETIREMENT	
INSURANCE-LIFE	
INSURANCE-HEALTH/DENTAL	
INSURANCE-WORKERS COMPEN	
INSURANCE-UNEMPLOYMENT	
CLEAT BENEFITS ALLOWANCE	
OFFICE EXPENSE	
DUES-GENERAL (ANNEX ONLY)	For Detention Officers
OPERATING EXPENSES-GENERAL	
OPER EXP-EQUIP	
INSURANCE-LIABILITY	Not attributable to federal detainees
CLOTHING ALLOWOFFICERS	Not attributable to federal detainees
CLOTHING (ANNEX ONLY)	Funded through the Commissary Fund
OPERATING EXPMISC. (ANNEX ONLY)	
MAINT/REPAIR-GENERAL	Costs for general maintenance of facility. Can't attribute to federal detainees
MAINT/REPAIR-AUTOMOBILE	Cost for vehicle maintenance. Can't attribute to feds.
MAINT/REPAIR-MEDICAL (ANNEX ONLY, NO BUDGET)	
RENTALS/LEASES	Includes costs for items such as copy machines. Cannot attribute to federal detaine
PUB. UTILITIES-ELECTRIC (DOWNTOWN ONLY)	Lights always stay on at Downtown detention facilty
COMMUNICATIONS-GENERAL	Costs for detention staff communications plans (long distance, pagers, etc)
PROF SVCS-GENERAL (DOWNTOWN ONLY)	Services that cannot be attributed to federal detainees
CONTRACTED SERVICES	Services that include El Paso Disposal, courier services, etc.
EQUIPMENT (DOWNTOWN ONLY)	Includes chairs for examples. Not attributable to federal detainees



# **Detainee Population**

	Jail Annex	Downtown Jail	Combined daily maximum capacity	Combined Annual population
Capacity	1,450	1,000	2,450	873,445

23% of those arrests are Federal arrests



# Detainee population

The federal jail detainee = 568 detainees a day Annual = 207,320

The general jail population = 1,825 Annual = 666,125

Combined Total = 2,393 a day or, 873,445 a year